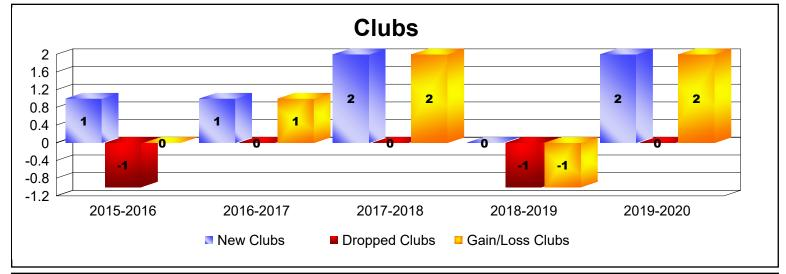
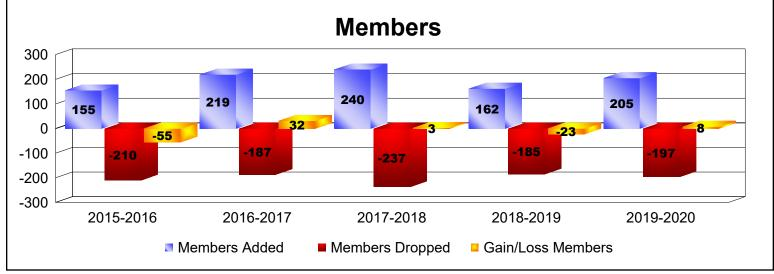
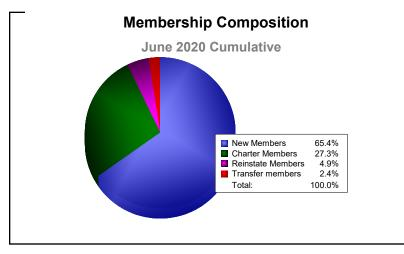
District 23 C

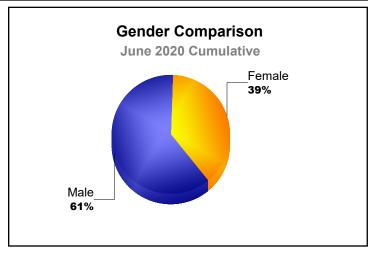
As of June 2020 Cumulative

Year	New Clubs	Dropped Clubs	Gain/ Loss Clubs	New Members	Charter Members	Reinstate Members	Transfer Members	Total Member Added	Total Members Dropped	Gain/ Loss Members
2015-2016	1	-1	0	120	27	4	4	155	-210	-55
2016-2017	1	0	1	173	34	7	5	219	-187	32
2017-2018	2	0	2	163	51	18	8	240	-237	3
2018-2019	0	-1	-1	143	10	6	3	162	-185	-23
2019-2020	2	0	2	134	56	10	5	205	-197	8
Average	1	0	1	147	36	9	5	196	-203	-7









MBR0065 Page 1 of 1 7/7/2020 3:39:11AM